C2170-051 Q&As

IBM i2 Analyst\'s Notebook V8.9

Pass IBM C2170-051 Exam with 100% Guarantee

Free Download Real Questions & Answers **PDF** and **VCE** file from:

https://www.leads4pass.com/c2170-051.html

100% Passing Guarantee 100% Money Back Assurance

Following Questions and Answers are all new published by IBM Official Exam Center

Instant Download After Purchase

100% Money Back Guarantee

😳 365 Days Free Update

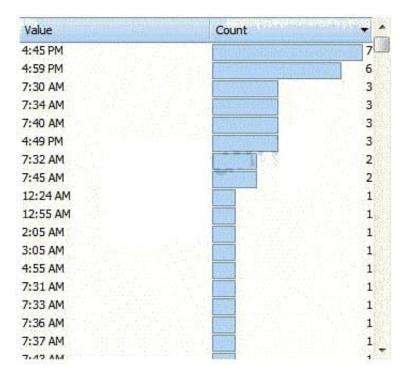
Leads4Pass

800,000+ Satisfied Customers



QUESTION 1

An intelligence analyst has been conducting a year long investigation, looking at a money laundering network in a timeline chart.



The analyst wants to know the exact hour and minute when an event occurred. Which filter was selected to display the image here?

- A. Hour of day
- B. Minute of day
- C. Minute of hour
- D. Date and Time

QUESTION 2

Which of the following is NOT an Entity Representation?

A. Icon

- B. Photo Block
- C. Theme Line
- D. Event Frame

Correct Answer: B

Correct Answer: B

QUESTION 3

Which of the following semantic types do NOT have Smart Matching behavior in Find Matching Entities?

A. Car

- B. Person
- C. Document
- D. Organization

Correct Answer: C

QUESTION 4

Which of the following is a semantic type that can be assigned to the chart items from the Semantic Type Library?

- A. Chart semantic types
- B. Entity semantic types
- C. Palette semantic types
- D. Identity semantic types

Correct Answer: B

QUESTION 5

The Filters and Histograms feature in Analyst\\'s Notebook allows the user to do all of the following EXCEPT for the ability to:

- A. use analysis attributes for analyzing data.
- B. isolate data based on filters or histograms selected.
- C. drill-down into the data to do more in depth analysis.
- D. view the data in different ways while at the same time changing the underlying data.

Correct Answer: D

QUESTION 6

An investigator wants to match the address of any room number at Mill Court. Which result would be a match for the following regular expression?: ^[0-9][a-oA-O] Mill Court\$

- A. 4a Mill Court
- B. 4p Mill Court
- C. 62 Mill Court
- D. 62a Mill Court
- Correct Answer: A

QUESTION 7

When importing data using Analyst\\'s Notebook, the Import Specification requires the user to select an Import Design. Which of the following CANNOT be determined with the Import Design?

A. The total number of entities and links imported from the data source.

- B. The structure of the links including the link types, labels and multiplicity.
- C. The entity types used to represent data. For example: telephone and account.
- D. The representations of the entities imported. For example: Icons, Theme Lines and Event Frames.

Correct Answer: A

QUESTION 8

An intelligence analyst has printed a chart that is cut off at the edges. Which of the following is the BEST way to fix this problem?

- A. Adjust the scale
- B. Remove the border
- C. Center Chart on Paper
- D. Remove header and footer text

Correct Answer: A

QUESTION 9

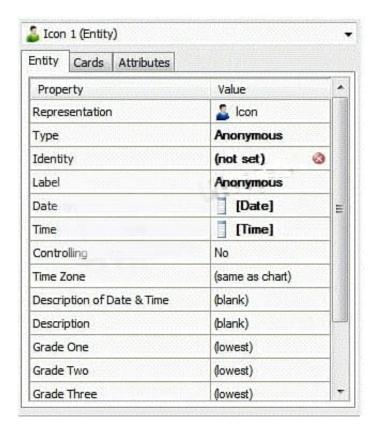
An analyst is creating an Import Specification. During the Assign Columns step, which task MUST be performed?

- A. Assign all the identities.
- B. Create more than one entity.
- C. Add additional entities and links.
- D. Assign all of the columns in the spreadsheet.

Correct Answer: A

QUESTION 10

Review the following image:



Which of the following will eliminate the Red Circle Error in the identity field?

- A. Change capitalization
- B. Set identity with a value
- C. Close the source data file
- D. Rename the column header

Correct Answer: B

QUESTION 11

An analyst is creating a timeline chart showing key events in the correct sequence. Above one of the events, the time bar looks like this:

Saturday 31st Dece	mber 20	11		1.1.1			Sunday	1st Janu	ary 2012	2
00 09:00 12:00	15:00	18:00	21:00	00:00	03:00	06:00	09:00	12:00	15:00	18

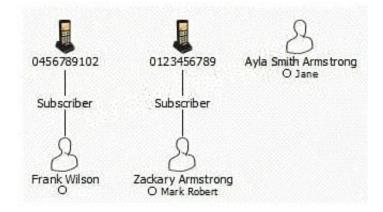
What does the black triangle indicate?

- A. There is an ordered item on the chart with a date only.
- B. There is a controlling item on the chart with a date only.
- C. There is an ordered item on the chart with a date and time.
- D. There is a controlling item on the chart with a date and time.

Correct Answer: D

QUESTION 12

A researcher in the UK has been tasked with creating a spreadsheet ready to be imported into Analyst\\'s Notebook. The chart required looks like this:



Which of the following spreadsheets is ready for importing, and does not need any spreadsheet formulas or Column Actions to change it in any way?

CA.

First Name	Frank	Zackary	Ayla
Middle Name	A PROBABILION	Mark Robert	Jane
Last Name	Wilson	Armstrong	Smith Armstrong
Date of Birth	08 Nov 60	13 Sep 79	24 Sep 82
Telephone Number	0456789102	0123456789	Constant States and States

¢В.

Name	Date of Birth	Telephone Number
Frank Wilson	08 Nov 60	0456789102
Zackary Mark Robert Armstrong	13 Sep 79	0123456789
Ayla Jane Smith Armstrong	24 Sep 82	

¢ς.

First Name	Middle Name	Last Name	Date of Birth	Telephone Number
Frank	12000	Wilsor	08 Nov 60	0456789102
Zackary	Mark Robert	Armstrong	13 Sep 79	0123456789
Ayla	Jane	Smith Armstrong	24 Sep 82	Manual Composition of the

CD.

Name	Frank Wilson	Zackary Mark Robert Armstrong	Ayla Jane Smith Armstrong
Date of Birth	08 Nov 60	13 Sep 79	24 Sep 82
Telephone Number	0456789102	0123456789	

A. Exhibit A

- B. Exhibit B
- C. Exhibit C
- D. Exhibit D

Correct Answer: C

QUESTION 13

A researcher wants to move the label from the default position to a new location on a chart. Which option includes the Entity Representations that meet the requirement?

A. Icon, Box, Theme Line, Circle

- B. Icon, Box, Theme Line, Text Block
- C. Icon, Box, Theme Line, OLE Object
- D. Icon, Box, Event Frame, OLE Object

Correct Answer: C

QUESTION 14

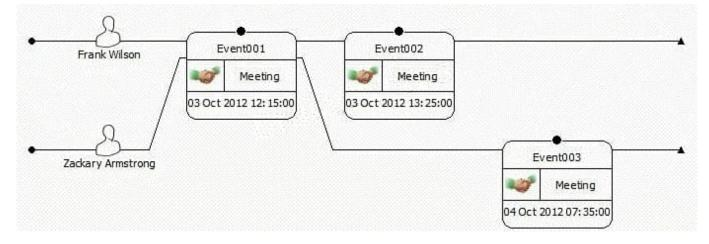
An intelligence analyst is working on a case and needs to present a chart with a set of phone calls between two suspects. Which of the following would allow the analyst to automatically align the links to the Time Bar, in the correct chronological sequence?

- A. Enter the Date and Time, and set to Ordered.
- B. Enter the Date and Time, and set to Controlling.
- C. Enter a Description of Date and Time, and set to Ordered.
- D. Enter a Description of Date and Time, and set to Controlling.

Correct Answer: B

QUESTION 15

A researcher has been tasked with creating a spreadsheet ready to be imported into Analyst\\'s Notebook. The chart required looks like this:



Which of the following spreadsheets is ready for importing, and does not need any spreadsheet formulas or Column Actions to change it in any way?

CA.

Person	Frank Wilson	Toolane.	-Aug - South -	Times
Activities	Event001	Meeting	3 Oct 2012	12:15
	Event002	Meeting	3 Oct 2012	13:25
Person	Zackary Arms	trong		135 AS
Activities	Event001	Meeting	3 Oct 2012	12:15
	Event003	Meeting	4 Oct 2012	07:35

СB.

Activity	Event001	Meeting	3 Oct 2012	12:15
Person	Frank Wilson			123332
Person	Zackary Armstrong			
Activity	Event002	Meeting	3 Oct 2012	13.25
Person	Frank Wilson			
Activity	Event003	Meeting	4 Oct 2012	07:35
Person	Frank Wilson	· · · · · · · · · · · · · · · · · · ·		

CC

Person	Activity	Туре	Date	Time
Frank Wilson	Event001	Meeting	3 Oct 2012	12:15
Frank Wilson	Event002	Meeting	3 Oct 2012	13:25
Zackary Armstrong	Event001	Meeting	3 Oct 2012	12:15
Zackary Armstrong	and the second sec	and the second se	4 Oct 2012	07:35

CD.

Pe	Activity				
Frank Wilson	Zackary Armstrong	Event001	Meeting	3 Oct 2012	12:15
Frank Wilson	Event002	Meeting	3 Cct 2012	13:25	1000
Zackary Armstrong	Event003	Meeting	4 Cct 2012	07:35	

A. Exhibit A

- B. Exhibit B
- C. Exhibit C
- D. Exhibit D

Correct Answer: C



Latest C2170-051 Dumps

C2170-051 Practice Test

C2170-051 Study Guide