

C2090-011^{Q&As}

IBM SPSS Statistics Level 1 v2

Pass IBM C2090-011 Exam with 100% Guarantee

Free Download Real Questions & Answers PDF and VCE file from:

https://www.leads4pass.com/c2090-011.html

100% Passing Guarantee 100% Money Back Assurance

Following Questions and Answers are all new published by IBM Official Exam Center

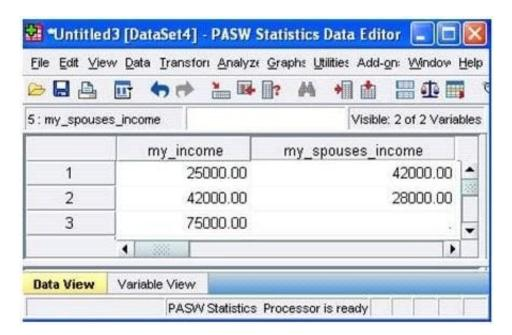
- Instant Download After Purchase
- 100% Money Back Guarantee
- 365 Days Free Update
- 800,000+ Satisfied Customers





QUESTION 1

Consider two variables, my_income and my_spouses_income, in the dataset below. You created a third variable, total_income using the Compute Variable dialog and the following expression: total_income = my_income + my_spouses_income. True or false: the value for the 3rd case will be a system-missing value.



- A. True
- B. False

Correct Answer: A

QUESTION 2

Consider the table below. Which IBM SPSS Statistics dialog was used to generate it?

HIGHEST YEAR OF SCHOOL COMPLETED

GENDER OF RESPONDENT	Mean	N	Std. Deviation	
Female	13.60	1531	2.778	
Male	13.82	1279	3.013	
Total	13.70	2810	2.889	

- A. The Crosstabs... dialog
- B. The Means... dialog
- C. The Case Summaries.., dialog
- D. The Select Cases... dialog



Correct Answer: B

QUESTION 3

Suppose you want to get help on the Cumulative Percent column in a FREQUENCIES table. Using the figure below, how would you do it?

HAPPINESS OF MARRIAGE

		Frequency	Percent	Valid Percent	Cumulative Percent
Valid	VERYHAPPY	528	32.9	61.9	61.9
	PRETTY HAPPY	300	18.7	35.2	97.1
	NOT TOO HAPPY	25	1.6	2.9	100.0
	Total	853	53.1	100.0	
Missing	REFUSED TO ANSWER	8	.5		
	System	744	46.4		
	Total	752	46.9		
Total		1605	100.0		

- A. Go to Help ... Topics and search for Cumulative Percent.
- B. Go to Help ... Command Syntax Reference and search for Cumulative Percent.
- C. Go to Help ... About.
- D. Double-click the table, right-click Cumulative Percent and select What\\'s this? from the pop-up menu.

Correct Answer: D

QUESTION 4

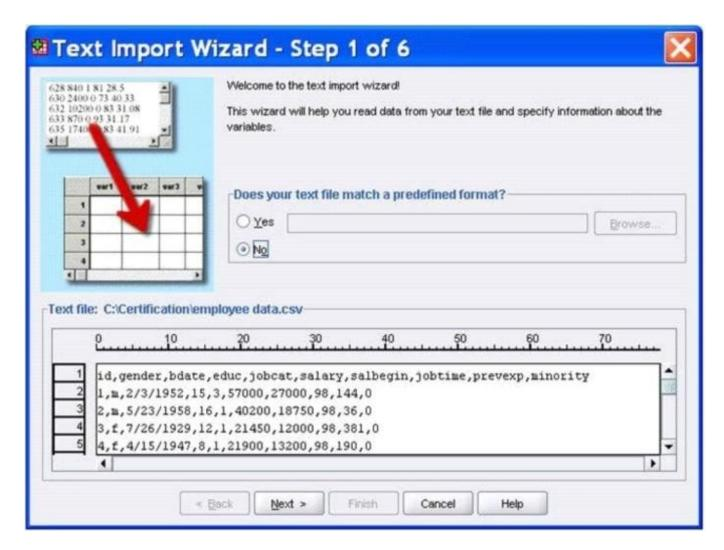
The Merge Files facility is located under whichmenu?

- A. View
- B. Transform
- C. Analyze
- D. Data

Correct Answer: D

QUESTION 5

The text file shown in the figure below is an example of a fixed format text file.



- A. True
- B. False

Correct Answer: B

QUESTION 6

What is the main advantage of using syntax?

- A. It can be run using the menus.
- B. It is the most popular way of running IBMSPSS Statistics.
- C. It can be saved and retrieved for subsequent analyses.
- D. It is the same format as syntax in other statistical software.

Correct Answer: C



https://www.leads4pass.com/c2090-011.html

2024 Latest leads4pass C2090-011 PDF and VCE dumps Download

QUESTION 7

- A. Value Labels button.
- B. Dialog Recall button.
- C. Variable View tab.
- D. Data View tab.

Correct Answer: C

QUESTION 8

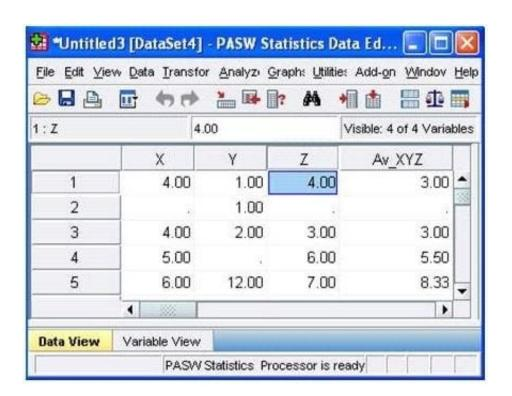
What information is contained in the journal file?

- A. Information relating to the IBM SPSS Statisticsdata file you are working with
- B. Information relating to the IBM SPSS Statistics data file you are working with and any output created
- C. Syntax from all operations relating to manipulating variables
- D. Syntax from actions taken in dialog boxes or from running commands from the Syntax Editor

Correct Answer: D

QUESTION 9

Consider the data filebelow and answer the following: The calculation of the mean of the variables X, Y, Z is contained in the variable Av_XYZ. What method was used to calculate the mean?



- A. The Compute Variable dialog and the expression (X+Y+Z) 13
- B. The Compute Variabledialog and the expression X+Y+Z/3
- C. The Compute Variable dialog and the expression MEAN(X, Y, Z)
- D. The Compute Variable dialog and the expression MEAN.2(X, Y, Z)

Correct Answer: D

QUESTION 10

Which chart type is appropriate for viewing the association between two scale variables?

- A. Bar chart
- B. Area chart
- C. Pie chart
- D. Scatter plot

Correct Answer: D

C2090-011 Practice Test

C2090-011 Study Guide

C2090-011 Braindumps