

MB-200^{Q&As}

Microsoft Power Platform + Dynamics 365 Core

Pass Microsoft MB-200 Exam with 100% Guarantee

Free Download Real Questions & Answers **PDF** and **VCE** file from:

https://www.lead4pass.com/mb-200.html

100% Passing Guarantee 100% Money Back Assurance

Following Questions and Answers are all new published by Microsoft Official Exam Center

Instant Download After Purchase

100% Money Back Guarantee

😳 365 Days Free Update

800,000+ Satisfied Customers





QUESTION 1

You need to create a system chart for the Account entity.

The chart must display a count of accounts grouped by owner and then display the accounts by Address 1: State/Province for each owner. You begin to configure chart options as shown in the image below.



PowerApps FILE HOME		?
Save Close in Colum Save R Save As E Bar •	Pie Dough	nut Top X Rule -
Save	Charts	Top Bottom Rules
Working on solution: Default Solution View used for chart preview Active Accounts		
Accounts by Owner and Address 1: State/Pr	rovince	
2000		
Series	Category	
Legend Entries (Series)		• •+1
	Category	
Legend Entries (Series) Select Field + Add a series Horizontal (Category) Axis Labels Selected Field		
Legend Entries (Series) Select Field + Add a series Horizontal (Category) Axis Labels	♥ Aggregate ♥	
Legend Entries (Series) Select Field + Add a series Horizontal (Category) Axis Labels Selected Field	♥ Aggregate ♥	
Legend Entries (Series) Select Field + Add a series Horizontal (Category) Axis Labels Selected Field Selected Field + Add a category	♥ Aggregate ♥	

How should you complete the configuration? To answer, select the appropriate options in the answer area.



NOTE: Each correct selection is worth one point. The chart must display a count of accounts grouped by owner, and then display the accounts by State/Province for each owner.

Hot Area:

Answer Area

Selection Component Legend Entries (Series): Select Field V Account Address 1: State/Province Owner Legend Entries (Series): Aggregate V Avg Count:All Sum Horizontal (Category) Axis Labels: Select Field ▼ Account Address 1: State/Province Owner Horizontal (Category) Axis Labels: Select Field ▼ Account Address 1: State/Province Owner

Correct Answer:



Answer Area

Component	Selection
Legend Entries (Series): Select Field	
	Account
	Address 1: State/Province
	Owner
Legend Entries (Series): Aggregate	
2	Avg
	Count:All
	Sum
Horizontal (Category) Axis Labels: Select Field	
	Account
	Address 1: State/Province
	Owner
Horizontal (Category) Axis Labels: Select Field	
	Account
	Address 1: State/Province
	real cost at orace, the times

QUESTION 2

You are a Dynamics 365 for Customer Service system administrator. You set up server-side synchronization. You plan to deploy the Dynamics 365 App for Outlook after users have received training.

Users do not have administrator rights.

You need to identify which method you would use to deploy Dynamics 365 App for the trained users.

Which method will accomplish this goal?

- A. Push the App for Outlook to all eligible users from the Dynamics 365 administration center.
- B. Have users install themselves directly from the Dynamics 365 Settings area.
- C. Have users install themselves from the personal Settings area.
- D. Push the App for Outlook to only select users from Dynamics 365 Settings area.
- E. Push the App for Outlook manually or automatically to all eligible users from Dynamics 365 Settings area.



Correct Answer: D

QUESTION 3

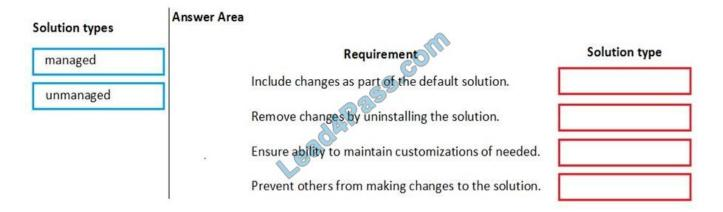
You have a Dynamics 365 for Customer Service tenant that has one Sandbox instance and multiple Production instances.

You need to import changes from the Sandbox instance to each of the Production instances with different requirements.

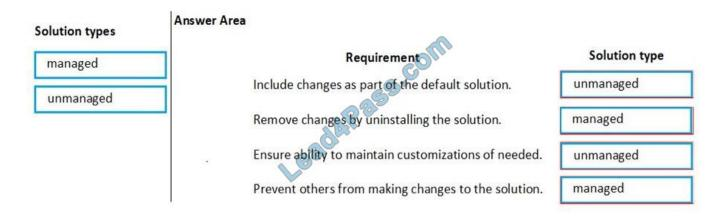
Which types of solutions should you use? To answer, drag the appropriate solution types to the correct requirements. Each solution type may be used once, more than once, or not at all. You may need to drag the split bar between panes or scroll to view content.

NOTE: Each correct selection is worth one point.

Select and Place:



Correct Answer:



QUESTION 4



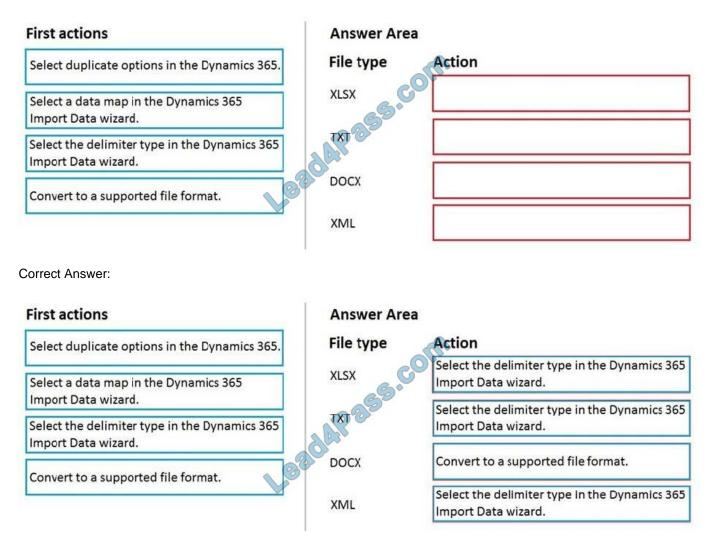
A company sends a sales team to a conference. The sales team returns from the conference with contacts in multiple file formats.

You need to import all of the contacts.

For each file type, which actions should you perform first? To answer, drag the appropriate actions to the correct file types. Each action may be used once, more than once, or not at all. You may need to drag the split bar between panes or scroll to view content.

NOTE: Each correct selection is worth one point.

Select and Place:



Reference: https://docs.microsoft.com/en-us/dynamics365/customerengagement/on-premises/basics/import-accounts-leads-other-data

QUESTION 5

You need to ensure that a child\\'s information is available to their childcare worker.

What should you do with the child\\'s information when a child turns seven? To answer, select the appropriate actions in the answer area.



NOTE: Each correct selection is worth one point.

Hot Area:

Answer Area

Information	Action	
Child's record		
	Reassign	
	Share	
	Merge	
	Create Relationship	
Child's medication records		
	Cascade Active	
	Cascade All	
	Cascade None	
	Cascade User-Owned	

Correct Answer:

Answer Area

Information	Action
Child's record	
	Reassign
	Share 5
	Merge
	Create Relationship
Child's medication records	
	Cascade Active
	Cascade All
	Cascade None
	Cascade User-Owned

MB-200 PDF Dumps

MB-200 VCE Dumps

MB-200 Exam Questions



To Read the Whole Q&As, please purchase the Complete Version from Our website.

Try our product !

100% Guaranteed Success
100% Money Back Guarantee
365 Days Free Update
Instant Download After Purchase
24x7 Customer Support
Average 99.9% Success Rate
More than 800,000 Satisfied Customers Worldwide
Multi-Platform capabilities - Windows, Mac, Android, iPhone, iPod, iPad, Kindle

We provide exam PDF and VCE of Cisco, Microsoft, IBM, CompTIA, Oracle and other IT Certifications. You can view Vendor list of All Certification Exams offered:

https://www.lead4pass.com/allproducts

Need Help

Please provide as much detail as possible so we can best assist you. To update a previously submitted ticket:



One Year Free Update



Free update is available within One Year after your purchase. After One Year, you will get 50% discounts for updating. And we are proud to boast a 24/7 efficient Customer Support system via Email.



Money Back Guarantee

To ensure that you are spending on quality products, we provide 100% money back guarantee for 30 days from the date of purchase.



Security & Privacy

We respect customer privacy. We use McAfee's security service to provide you with utmost security for your personal information & peace of mind.

Any charges made through this site will appear as Global Simulators Limited. All trademarks are the property of their respective owners. Copyright © lead4pass, All Rights Reserved.